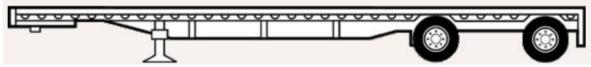
Truck Dimensions Flatbed



This trailer accommodates freight with the maximum legal weight and dimensions shown below.

Max. Freight Weight

48.000 lbs.

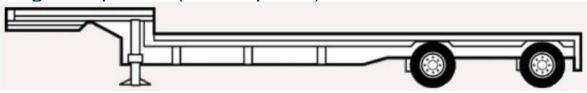
Maximum Freight Dimensions

Length: 48 feet

Width: 8.5 feet (102")

Height: 8.5 feet (102")

Single-Drop Deck (aka Stepdeck)



This trailer accommodates freight with the maximum legal weight and dimensions shown below.

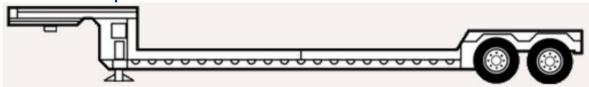
Max. Freight Weight

48,000 lbs.

Maximum Freight Dimensions

Main Deck Length Width Height Max. Dims. 37 feet 8.5 feet (102") 10 feet (120") Front Deck Length Width Height Max. Dims. 11 feet 8.5 feet (102") 8.5 feet (102")

Double-Drop Deck



This trailer accommodates freight with the maximum legal weight and dimensions shown below.

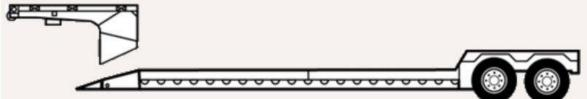
Max. Freight Weight

45,000 lbs.

Maximum Freight Dimensions

Main Deck	Max. Dims.	Front Deck	Max. Dims.	Rear Deck	Max. Dims.
Length	29 feet	Length	10 feet	Length	9 feet
Width	8.5 feet (102")	Width	8.5 feet (102")	Width	8.5 feet (102")
Height	10 feet (120")	Height	8.5 feet (102")	Height	10 feet (120")

Double-Drop w/Detachable Deck (aka Lowboy, RGN)



This trailer accommodates freight with the maximum legal weight and dimensions shown below.

Max. Freight Weight

44,000 lbs.

Maximum Freight Dimensions

Main Deck	Max. Dims.	Front Deck	Max. Dims.	Rear Deck	Max. Dims.
Length	29 feet	Length	10 feet	Length	9 feet
Width	8.5 feet (102")	Width	8.5 feet (102")	Width	8.5 feet (102")
Height	12 feet (144")	Height	8.5 feet (102")	Height	10 feet (120")

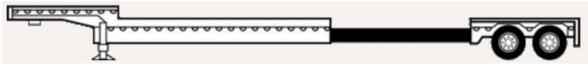
Enclosed Box Trailer (aka Dry Van)



This trailer accommodates freight with the maximum legal weight and dimensions shown below.

Max. Freight Weight 45,000 lbs. Maximum Freight Dimensions Length: 52.5 feet Width: 8 feet 5 inches (100") Height: 9 feet 2 inches (110")

Stretch Flatbed



This trailer accommodates freight with the maximum legal weight and dimensions shown below.

Max. Freight Weight

45,000 lbs.

Maximum Freight Dimensions

Length: 45-80 feet

Width: 8 feet (96")

Height: 8.5 feet (102")

Stretch Single-Drop Deck



This trailer accommodates freight with the maximum legal weight and dimensions shown below.

Max. Freight Weight

43,000 lbs.

Maximum Freight Dimensions

Main Deck Length Width Height Max. Dims. 38-63 feet 8 feet (96") 10 feet (120") Front Deck Length Width Height Max. Dims. 10 feet 8 feet (96") 8.5 feet (102")

Stretch Double-Drop Deck -2 or 3 axle (depending on weight)



This trailer accommodates freight with the maximum legal weight and dimensions shown below.

Max. Freight Weight

40,000 lbs.

Maximum Freight Dimensions

Main Deck	Max. Dims.	Front Deck	Max. Dims.	Rear Deck	Max. Dims.
Length	29-50 feet	Length	10 feet	Length	9 feet
Width	8.5 feet (102")	Width	8.5 feet (102")	Width	8.5 feet (102")
Height	11.5 feet (138")	Height	8.5 feet (102")	Height	10 feet (120")